TABLE OF CONTENTS

(Click on the drawing name below to be directed to the right section.)

Hitch SD Clip 1.5 - Front View

Hitch SD Clip 1.5 - Side View

Hitch SD Clip 1.5 - Section View

Hitch SD Clip 1.5 - Top View

Hitch SD Clip 1.5 With Girt - Side View

Hitch SD Clip 1.5 With Girt - Section View

Hitch SD Clip 1.5 With Girt - Top View

Hitch HD Clip - Front View

Hitch HD Clip - Side View

Hitch HD Clip - Section View

Hitch HD Clip - Top View

Hitch HD Clip With Girt - Side View

Hitch HD Clip With Girt - Section View

Hitch HD Clip With Girt - Top View

Hitch HD+ Clip - Front View

Hitch HD+ Clip - Side View

Hitch HD+ Clip - Section View

Hitch HD+ Clip - Top View

Hitch HD+ Clip with Girt - Side View

Hitch HD+ Clip with Girt - Section View

Hitch HD+ Clip with Girt - Top View

Hitch Standard Girt (3/4")

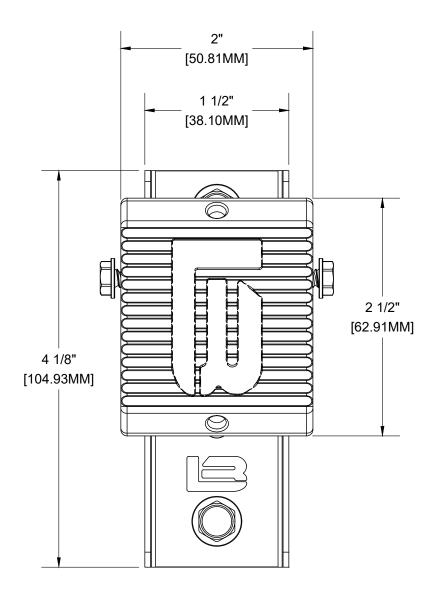
Hitch Standard Girt (1")

Hitch Edge Girt (3/4")

Hitch Edge Girt (1")

Hitch Girt Adapter (1-1/4")

Hitch Girt Connector

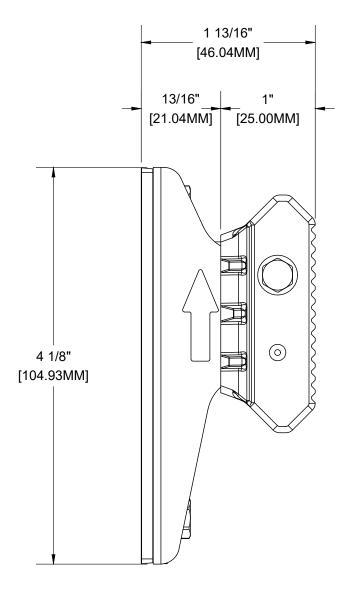


Mayne Coatings Corp. and Longboard products accepts no liability in respect to the use of these drawings.

For complete installation instructions refer to the appropriate documentation at www.longboardsuppliers.com/installation

SD CLIP 1.5 - FRONT VIEW SCALE: 1:1



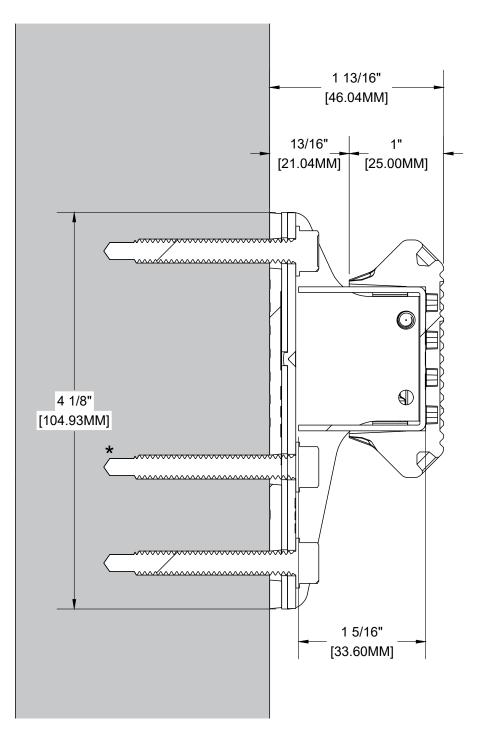


Mayne Coatings Corp. and Longboard products accepts no liability in respect to the use of these drawings.

For complete installation instructions refer to the appropriate documentation at www.longboardsuppliers.com/installation

SD CLIP 1.5 - SIDE VIEW SCALE: 1:1





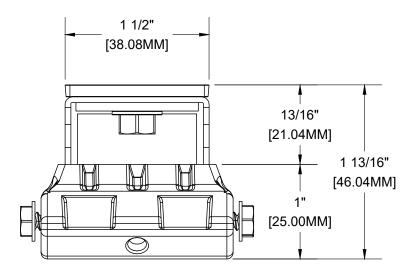
These drawings are published as an information guide only. These CAD drawings are intended as templates to assist the designer, they do not contain the full detail required for construction and must be read in conjunction with the installation instructions on www.longboardproducts.com. You should obtain architectural, engineering or other technical advice to assess the suitability of these drawings to the requirements of your particular project.

Mayne Coatings Corp. and Longboard products accepts no liability in respect to the use of these drawings.

For complete installation instructions refer to the appropriate documentation at www.longboardsuppliers.com/installation

SD CLIP 1.5 - SECTION VIEW SCALE: 1:1



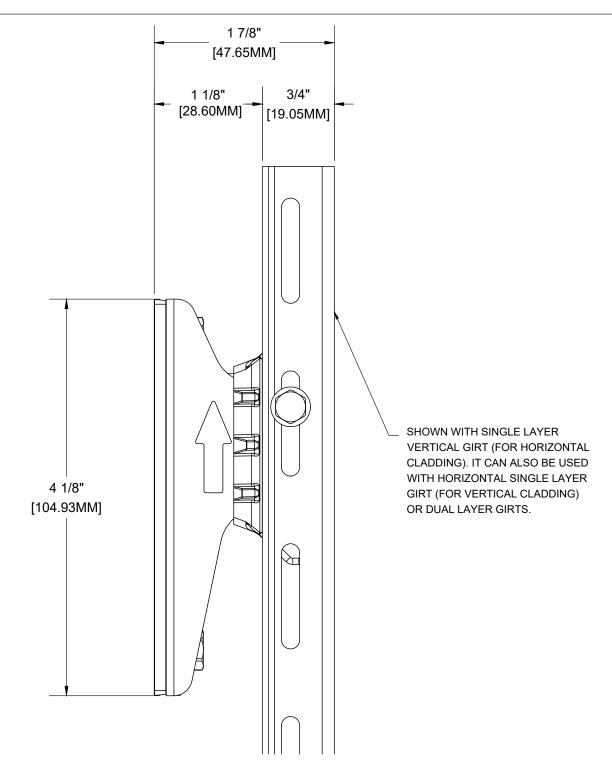


Mayne Coatings Corp. and Longboard products accepts no liability in respect to the use of these drawings.

For complete installation instructions refer to the appropriate documentation at www.longboardsuppliers.com/installation

SD CLIP 1.5 - TOP VIEW SCALE: 1:1



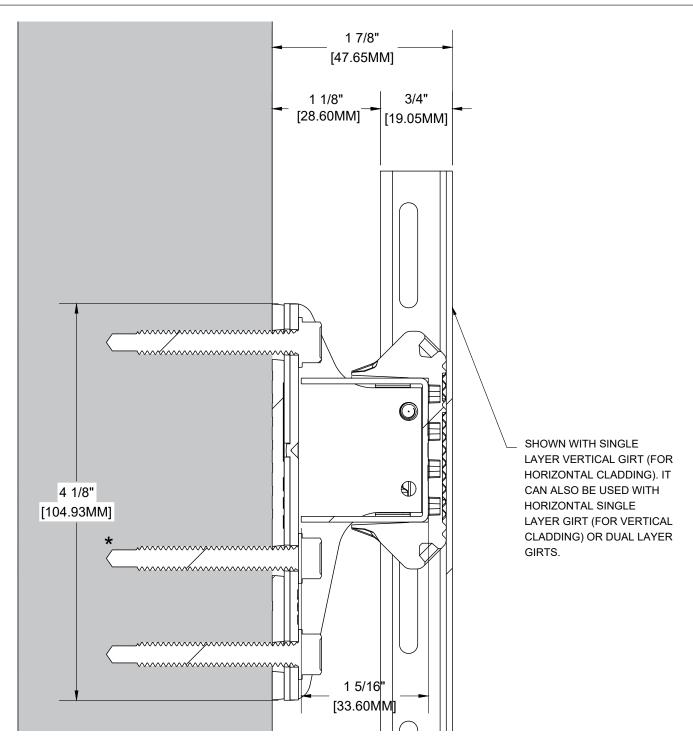


Mayne Coatings Corp. and Longboard products accepts no liability in respect to the use of these drawings.

For complete installation instructions refer to the appropriate documentation at www.longboardsuppliers.com/installation

SD CLIP 1.5 WITH GIRT - SIDE VIEW SCALE: 1:1





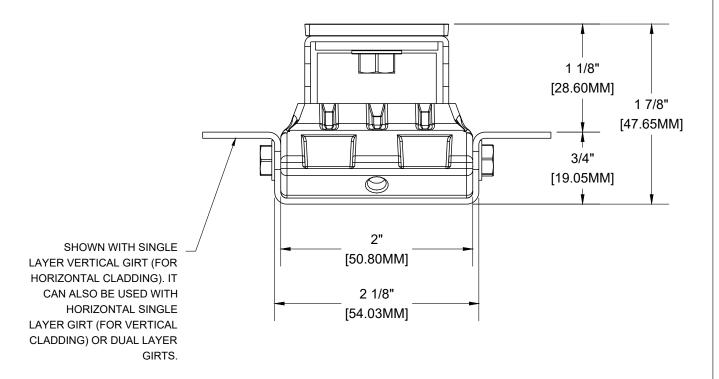
These drawings are published as an information guide only. These CAD drawings are intended as templates to assist the designer, they do not contain the full detail required for construction and must be read in conjunction with the installation instructions on www.longboardproducts.com. You should obtain architectural, engineering or other technical advice to assess the suitability of these drawings to the requirements of your particular project.

Mayne Coatings Corp. and Longboard products accepts no liability in respect to the use of these drawings.

For complete installation instructions refer to the appropriate documentation at www.longboardsuppliers.com/installation

SD CLIP 1.5 WITH GIRT - SECTION VIEW SCALE: 1:1



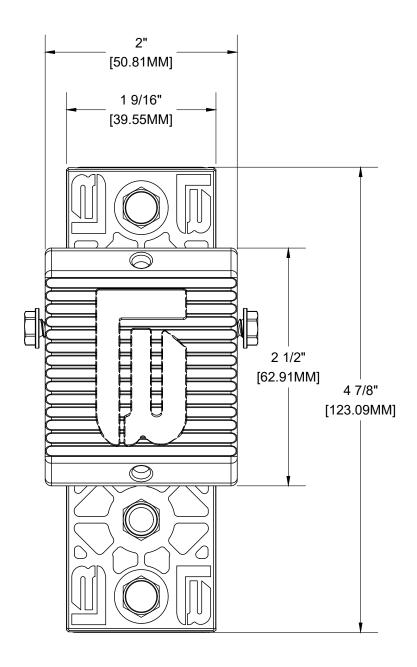


Mayne Coatings Corp. and Longboard products accepts no liability in respect to the use of these drawings.

For complete installation instructions refer to the appropriate documentation at www.longboardsuppliers.com/installation

SD CLIP 1.5 WITH GIRT - TOP VIEW SCALE: 1:1



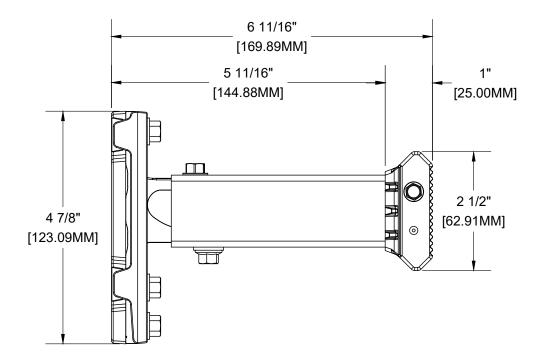


Mayne Coatings Corp. and Longboard products accepts no liability in respect to the use of these drawings.

For complete installation instructions refer to the appropriate documentation at www.longboardsuppliers.com/installation

HD CLIP - FRONT VIEW SCALE: 1:1



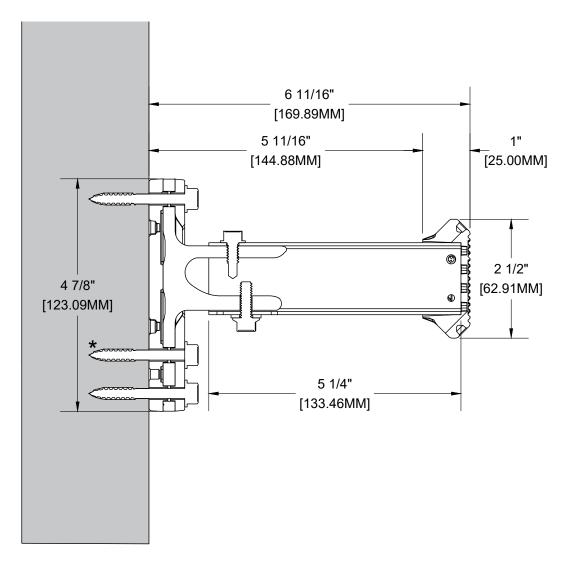


Mayne Coatings Corp. and Longboard products accepts no liability in respect to the use of these drawings.

For complete installation instructions refer to the appropriate documentation at www.longboardsuppliers.com/installation

HD CLIP - SIDE VIEW SCALE: 1:2





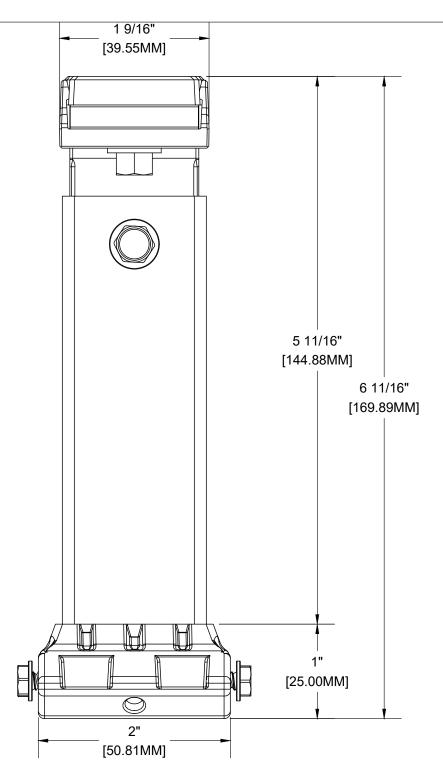
These drawings are published as an information guide only. These CAD drawings are intended as templates to assist the designer, they do not contain the full detail required for construction and must be read in conjunction with the installation instructions on www.longboardproducts.com. You should obtain architectural, engineering or other technical advice to assess the suitability of these drawings to the requirements of your particular project.

Mayne Coatings Corp. and Longboard products accepts no liability in respect to the use of these drawings.

For complete installation instructions refer to the appropriate documentation at www.longboardsuppliers.com/installation

HD CLIP - SECTION VIEW SCALE: 1:2



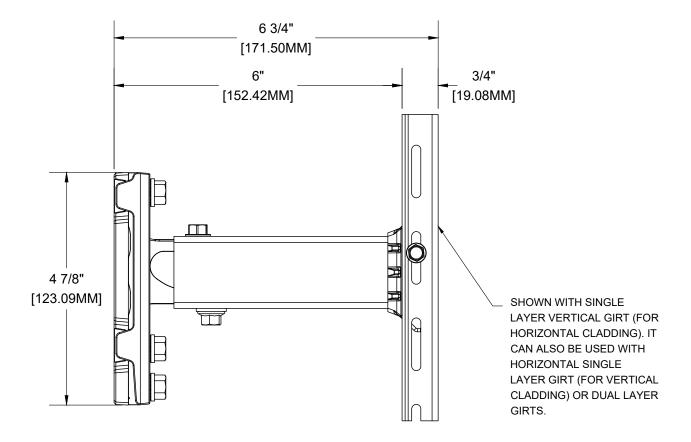


Mayne Coatings Corp. and Longboard products accepts no liability in respect to the use of these drawings.

 $For complete installation instructions \ refer to the \ appropriate \ documentation \ at \ \underline{www.longboardsuppliers.com/installation}$

HD CLIP - TOP VIEW SCALE: 1:1



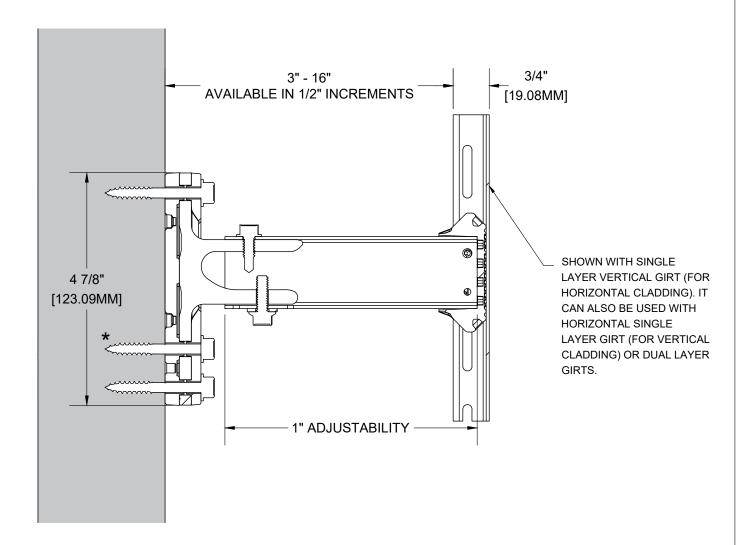


Mayne Coatings Corp. and Longboard products accepts no liability in respect to the use of these drawings.

 $For complete installation instructions \ refer \ to \ the \ appropriate \ documentation \ at \ \underline{www.longboardsuppliers.com/installation}$

HD CLIP WITH GIRT - SIDE VIEW SCALE: 1:2





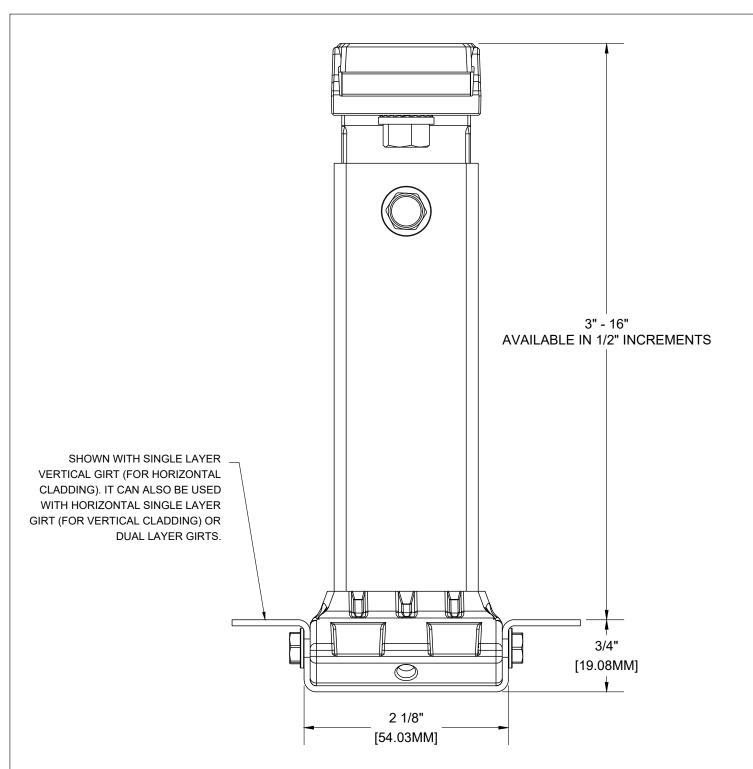
These drawings are published as an information guide only. These CAD drawings are intended as templates to assist the designer, they do not contain the full detail required for construction and must be read in conjunction with the installation instructions on www.longboardproducts.com. You should obtain architectural, engineering or other technical advice to assess the suitability of these drawings to the requirements of your particular project.

Mayne Coatings Corp. and Longboard products accepts no liability in respect to the use of these drawings.

For complete installation instructions refer to the appropriate documentation at www.longboardsuppliers.com/installation

HD CLIP WITH GIRT - SECTION VIEW



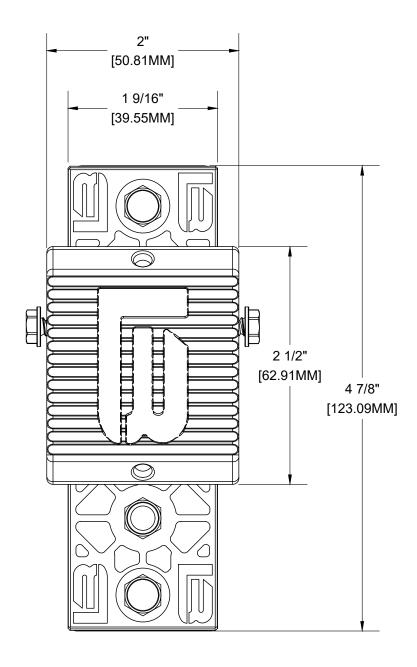


Mayne Coatings Corp. and Longboard products accepts no liability in respect to the use of these drawings.

For complete installation instructions refer to the appropriate documentation at www.longboardsuppliers.com/installation

HD CLIP WITH GIRT - TOP VIEW SCALE: 1:1



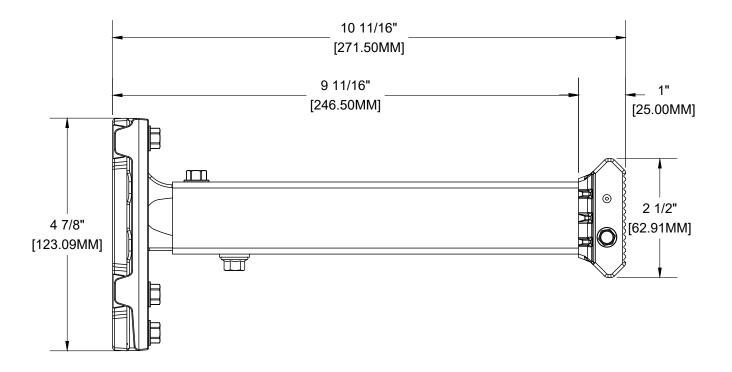


Mayne Coatings Corp. and Longboard products accepts no liability in respect to the use of these drawings.

For complete installation instructions refer to the appropriate documentation at www.longboardsuppliers.com/installation

HD+ CLIP - FRONT VIEW SCALE: 1:1



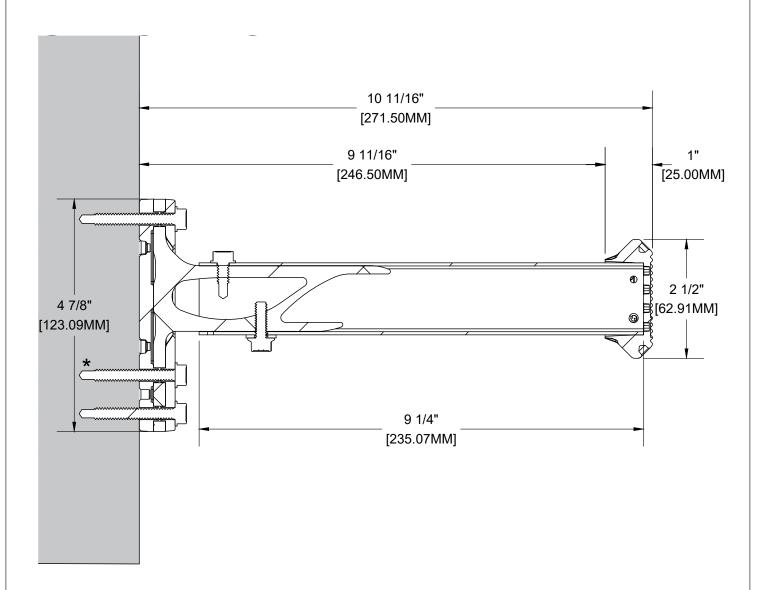


Mayne Coatings Corp. and Longboard products accepts no liability in respect to the use of these drawings.

For complete installation instructions refer to the appropriate documentation at www.longboardsuppliers.com/installation

HD+ CLIP - SIDE VIEW SCALE: 1:2





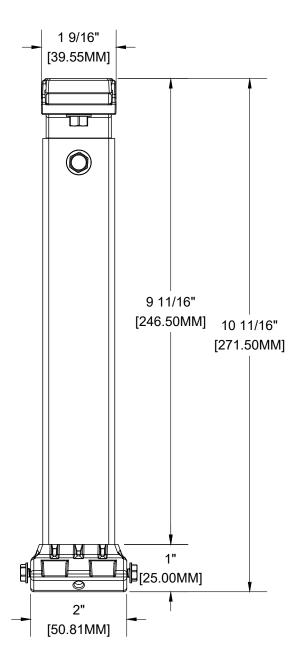
These drawings are published as an information guide only. These CAD drawings are intended as templates to assist the designer, they do not contain the full detail required for construction and must be read in conjunction with the installation instructions on www.longboardproducts.com. You should obtain architectural, engineering or other technical advice to assess the suitability of these drawings to the requirements of your particular project.

Mayne Coatings Corp. and Longboard products accepts no liability in respect to the use of these drawings.

For complete installation instructions refer to the appropriate documentation at www.longboardsuppliers.com/installation

HD+ CLIP - SECTION VIEW SCALE: 1:2



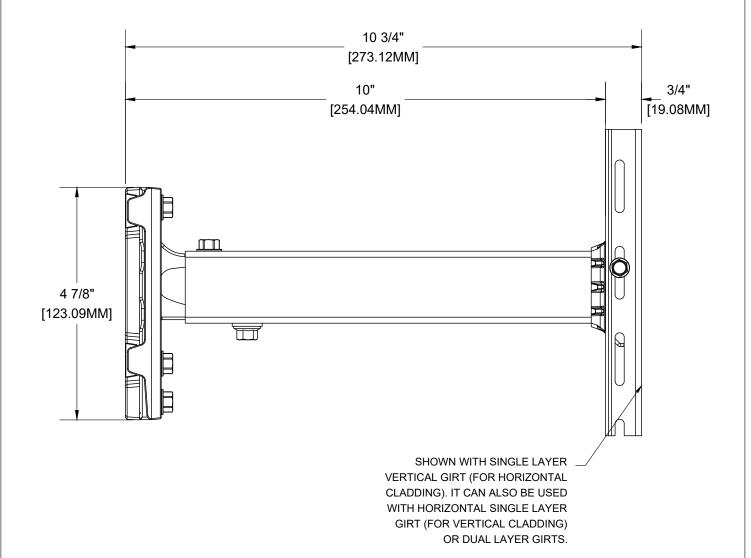


Mayne Coatings Corp. and Longboard products accepts no liability in respect to the use of these drawings.

For complete installation instructions refer to the appropriate documentation at www.longboardsuppliers.com/installation

HD+ CLIP - TOP VIEW SCALE: 1:2



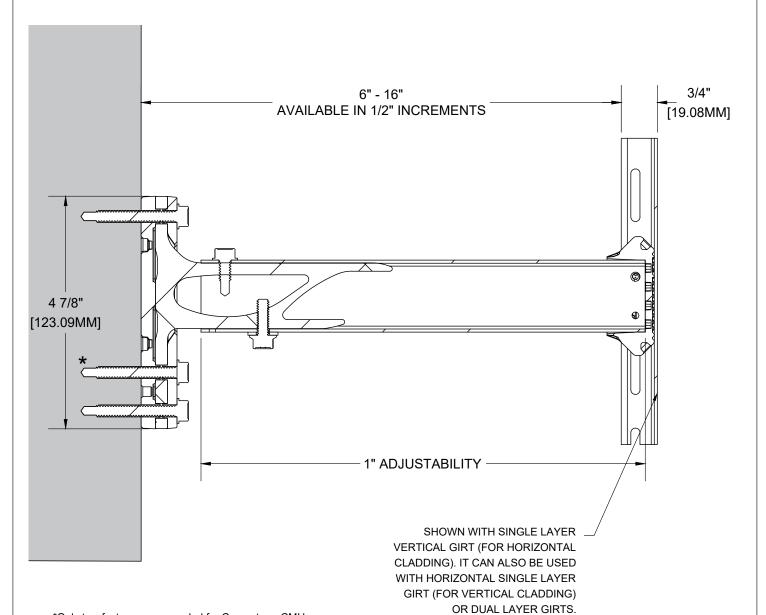


Mayne Coatings Corp. and Longboard products accepts no liability in respect to the use of these drawings.

For complete installation instructions refer to the appropriate documentation at www.longboardsuppliers.com/installation

HD+ CLIP W GIRT - SIDE VIEW SCALE: 1:2





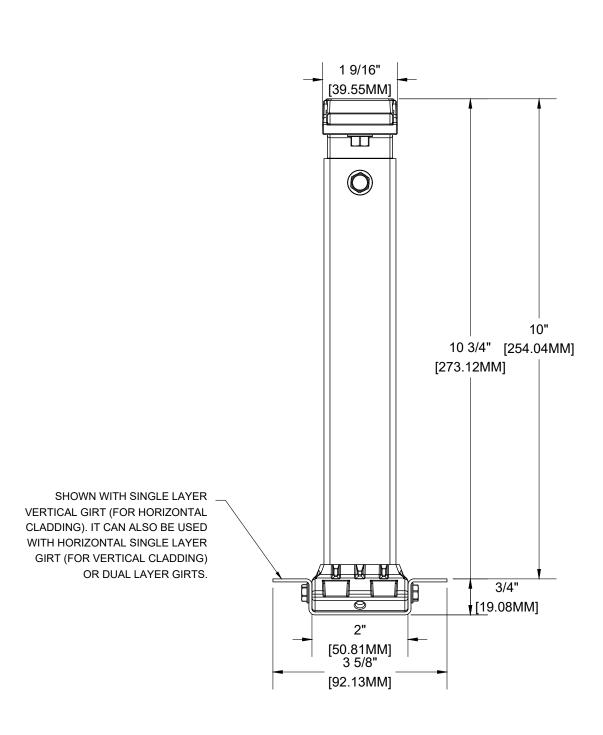
These drawings are published as an information guide only. These CAD drawings are intended as templates to assist the designer, they do not contain the full detail required for construction and must be read in conjunction with the installation instructions on www.longboardproducts.com. You should obtain architectural, engineering or other technical advice to assess the suitability of these drawings to the requirements of your particular project.

Mayne Coatings Corp. and Longboard products accepts no liability in respect to the use of these drawings.

For complete installation instructions refer to the appropriate documentation at www.longboardsuppliers.com/installation

HD+ CLIP W GIRT - SECTION VIEW



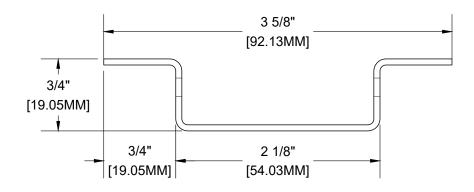


Mayne Coatings Corp. and Longboard products accepts no liability in respect to the use of these drawings.

 $For complete installation instructions \ refer \ to \ the \ appropriate \ documentation \ at \ \underline{www.longboardsuppliers.com/installation}$

HD+ CLIP W GIRT - TOP VIEW SCALE: 1:2



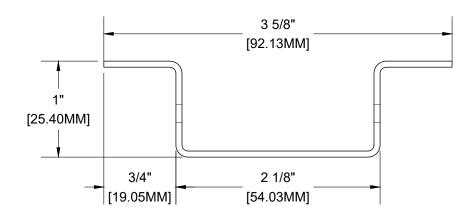


Mayne Coatings Corp. and Longboard products accepts no liability in respect to the use of these drawings.

For complete installation instructions refer to the appropriate documentation at www.longboardsuppliers.com/installation

STANDARD GIRT (3/4") MATERIAL: GALVALUME WEIGHT: 0.473 LBS/ LF



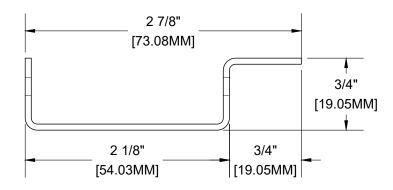


Mayne Coatings Corp. and Longboard products accepts no liability in respect to the use of these drawings.

For complete installation instructions refer to the appropriate documentation at www.longboardsuppliers.com/installation

STANDARD GIRT (1") MATERIAL: GALVALUME WEIGHT: 0.524 LBS/ LF



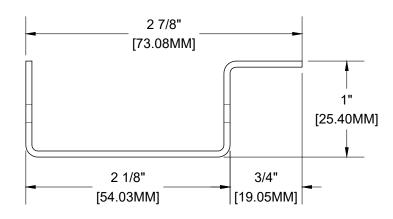


Mayne Coatings Corp. and Longboard products accepts no liability in respect to the use of these drawings.

For complete installation instructions refer to the appropriate documentation at www.longboardsuppliers.com/installation

EDGE GIRT (3/4") MATERIAL: GALVALUME WEIGHT: 0.401 LBS/ LF



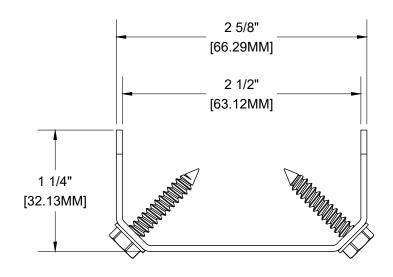


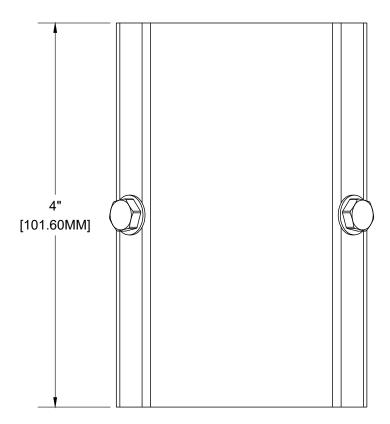
Mayne Coatings Corp. and Longboard products accepts no liability in respect to the use of these drawings.

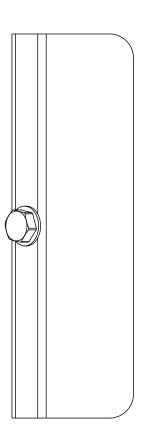
For complete installation instructions refer to the appropriate documentation at www.longboardsuppliers.com/installation

EDGE GIRT (1") MATERIAL: GALVALUME WEIGHT: 0.453 LBS/ LF









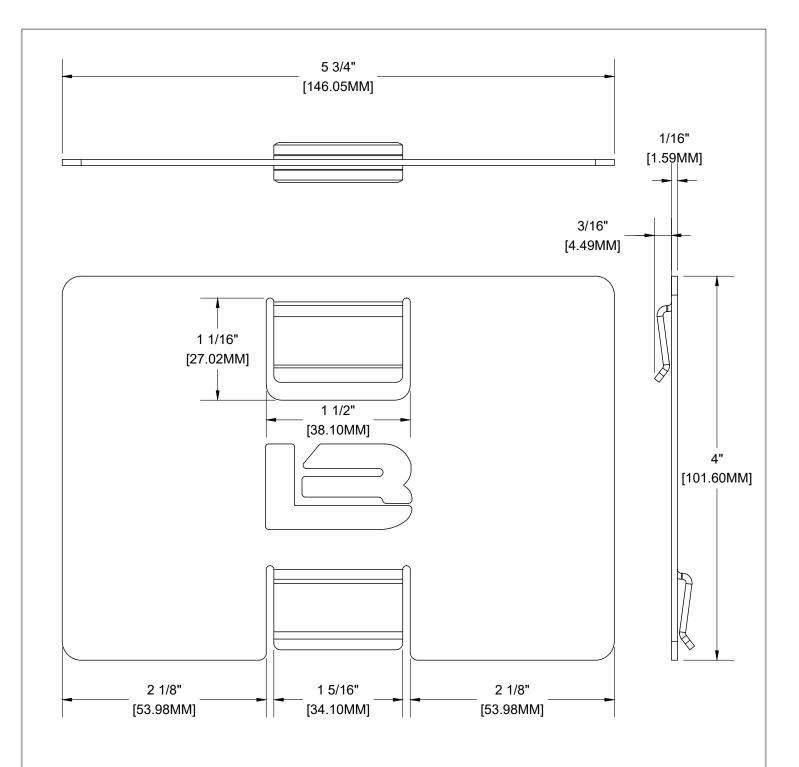
Mayne Coatings Corp. and Longboard products accepts no liability in respect to the use of these drawings.

For complete installation instructions refer to the appropriate documentation at www.longboardsuppliers.com/installation

GIRT ADAPTER (1-1/4")
MATERIAL: GALVALUME

WEIGHT: 0.3294 LBS





Mayne Coatings Corp. and Longboard products accepts no liability in respect to the use of these drawings.

For complete installation instructions refer to the appropriate documentation at www.longboardsuppliers.com/installation

GIRT CONNECTOR

MATERIAL: GRADE 50 STEEL WITH GALVALUME COATING

WEIGHT: 0.395 LBS

